# SANDWICH UNIT REFRIGERATOR

# Model: SW36N10

Natural Refrigerant R-290 Model

## 36" Standard Top Sandwich Unit Refrigerator with Solid Door - 10 Pans

Stainless steel front, top and end panels, aluminum back and interior.



## **Options and Accessories**

(upcharge and lead times may apply)	
Stainless steel interior	Adjustable legs
Stainless steel back	Optional caster sizes
Overshelves (single or double)	Rear-mounted cutting board
Add'l epoxy-coated steel shelves	Composite cutting board
Stainless steel shelves	Flat insulated night cover
Door locks	Vision panel lid
Crumb catcher	Modified pan openings

Consult factory for other model configurations, options and accessories.



**Toll-Free: 800-523-7138** Phone: 215-244-1400 Fax: 215-244-9579

539 Dunksferry Road Bensalem, PA 19020 www.continentalrefrigerator.com

Project Name:	
Model Specified:	
Location:	
Item No:	Quantity:
AIA #:	SIS #:

## Standard Model Features

### **REFRIGERATION SYSTEM**

Performance-rated refrigeration system
Natural, environmentally-safe, high-efficiency R-290 refrigerant <sup>1</sup>
Unique air flow distribution allows pan product to maintain 33° - 41°F
Automatic, hot gas condensate evaporator
Non-corrosive, plasticized fin evaporator coil
Easily serviceable, back mounted compressor

## **CABINET ARCHITECTURE**

## **MODEL FEATURES**

(10) 1/6 size recessed pans, 4" deep
Removable interior tub below pans
Electronic controller w/digital display & hi-low alarm
Field rehingeable doors

<sup>1</sup> R-290 refrigerant meets all federal and state regulatory requirements.

APPROVAL:

### **Model Specifications**

### **Model Plan Views**

Net Capacity (cu. ft.)   10.3 (292 cu l)     1/6 Size Pans (4" deep)   10     Width, Overall (in.)   36 (914 mm)     Depth, Overall (in.)   32 3/16 (818 mm)     (incl. handles & bumpers)   32 3/16 (818 mm)     Depth, Cutting Board (in.)   12 (305 mm)     Height, Overall (in.) (incl. 5" casters)   42 1/4 (1073 mm)     Shelf Area (sq. ft.)   4.6 (.4 sq m)     No. of Shelves   2     No. of Doors   2     Interior Depth (in.)   19 3/8 (492 mm)     Interior Height (in.)   26 1/4 (667 mm)     Interior Width (in.)   32 (813 mm)	DIMENSIONAL DATA	
Width, Overall (in.) 36 (914 mm)   Depth, Overall (in.) 32 3/16 (818 mm)   (incl. handles & bumpers) 12 (305 mm)   Depth, Cutting Board (in.) 12 (305 mm)   Height, Overall (in.) (incl. 5" casters) 42 1/4 (1073 mm)   Shelf Area (sq. ft.) 4.6 (.4 sq m)   No. of Shelves 2   Interior Depth (in.) 19 3/8 (492 mm)   Interior Height (in.) 26 1/4 (667 mm)	Net Capacity (cu. ft.)	10.3 (292 cu l)
Depth, Overall (in.) (incl. handles & bumpers)32 3/16 (818 mm)Depth, Cutting Board (in.)12 (305 mm)Depth, Cutting Board (in.) (incl. 5" casters)42 1/4 (1073 mm)Height, Overall (in.) (incl. 5" casters)42 1/4 (1073 mm)Shelf Area (sq. ft.)4.6 (.4 sq m)No. of Shelves2No. of Doors2Interior Depth (in.)19 3/8 (492 mm)Interior Height (in.)26 1/4 (667 mm)	1/6 Size Pans (4" deep)	10
(incl. handles & bumpers)   32 3/16 (818 mm)     Depth, Cutting Board (in.)   12 (305 mm)     Height, Overall (in.) (incl. 5" casters)   42 1/4 (1073 mm)     Shelf Area (sq. ft.)   4.6 (.4 sq m)     No. of Shelves   2     No. of Doors   2     Interior Depth (in.)   19 3/8 (492 mm)     Interior Height (in.)   26 1/4 (667 mm)	Width, Overall (in.)	36 (914 mm)
Height, Overall (in.) (incl. 5" casters) 42 1/4 (1073 mm)   Shelf Area (sq. ft.) 4.6 (.4 sq m)   No. of Shelves 2   No. of Doors 2   Interior Depth (in.) 19 3/8 (492 mm)   Interior Height (in.) 26 1/4 (667 mm)		32 3/16 (818 mm)
Shelf Area (sq. ft.)   4.6 (.4 sq m)     No. of Shelves   2     No. of Doors   2     Interior Depth (in.)   19 3/8 (492 mm)     Interior Height (in.)   26 1/4 (667 mm)	Depth, Cutting Board (in.)	12 (305 mm)
No. of Shelves   2     No. of Doors   2     Interior Depth (in.)   19 3/8 (492 mm)     Interior Height (in.)   26 1/4 (667 mm)	Height, Overall (in.) (incl. 5" casters)	42 1/4 (1073 mm)
No. of Doors   2     Interior Depth (in.)   19 3/8 (492 mm)     Interior Height (in.)   26 1/4 (667 mm)	Shelf Area (sq. ft.)	4.6 (.4 sq m)
Interior Depth (in.)   19 3/8 (492 mm)     Interior Height (in.)   26 1/4 (667 mm)	No. of Shelves	2
Interior Height (in.) 26 1/4 (667 mm)	No. of Doors	2
	Interior Depth (in.)	19 3/8 (492 mm)
Interior Width (in.) 32 (813 mm)	Interior Height (in.)	26 1/4 (667 mm)
	Interior Width (in.)	32 (813 mm)

#### **REFRIGERANT DATA**

Condensing Unit Size (H.P.)	1/5
Capacity (BTU/Hr)*	1625

#### **ELECTRICAL DATA**


Voltage (int'l)	115/60/1 (220/50/1)
Total Amps (int'l)	2.46 (1.85)
10 ft. Cord/Plug [attached] (int'l)	Yes (No)

#### **SHIPPING DATA**

Weight (lbs.)	254 (115 kg)
Height - Crated (in.)	43 1/4 (1099 mm)
Width - Crated (in.)	44 (1118 mm)
Depth - Crated (in.)	37 1/4 (946 mm)

\* Rating @ +25°F evaporator, 90°F ambient

Figures in parentheses reflect metric equivalents rounded to the nearest whole unit.





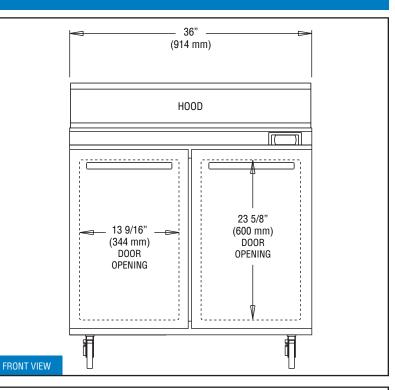
#### **Toll-Free: 800-523-7138** Phone: 215-244-1400 Fax: 215-244-9579

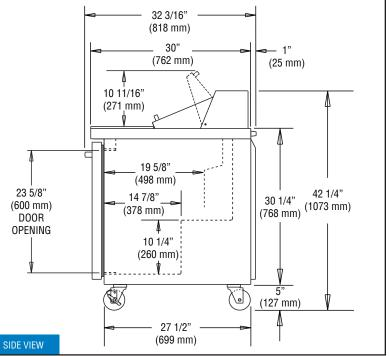
539 Dunksferry Road Bensalem, PA 19020 www.continentalrefrigerator.com

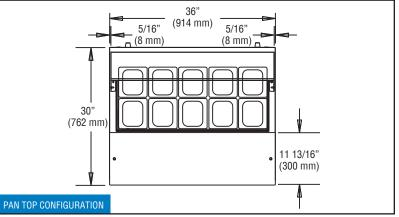
Due to our continued efforts in developing innovative products, specifications subject to change without notice.











© Copyright 2019. Continental Refrigerator. A Division of National Refrigeration & Air Conditioning Products, Inc.